Applications of New Transform "Elzaki Transform" to Mechanics, Electrical Circuits and Beams Problems

¹Tarig M. Elzaki, ²Salih M. Elzaki and ³Elsayed A. Elnour

 ¹Math. Dept., Faculty of Sciences and Arts, Alkamil, King Abdulaziz University, Jeddah, Saudi Arabia
 ¹Math. Dept., Sudan University of Science and Technology, Sudan
 ²Math. Dept., Sudan University of Sciences and Arts, Khulais, Math. Dept., Faculty of Sciences and Arts, Khulais, King Abdulaziz University, Jeddah, Saudi Arabia
 ³Math. Dept., Alzaeim Alazhari University, Sudan E-mail: ¹tarig.alzaki@gmail.com, ²salih.alzaki@gmail.com, ³sayedbayen@yahoo.com

Abstract

In this work, we apply a new integral transform to solve linear ordinary differential equations namely Elzaki transform, in Particular we apply ELzaki transform technique to solve mechanical electrical circuits and beam problems.

Keywords: ELzaki transform – differential equations – Application.

Introduction

Many problems of physical interest are described by ordinary or partial differential equations with appropriate initial or boundary conditions. These problems are usually formulated as initial value problems, boundary value problems, or initial – boundary value problems that seem to be mathematically more rigorous and physically realistic in applied and engineering sciences. ELzaki transform method is particularly useful for finding solutions of these problems. The method is very effective for the solution of the response of a linear system governed by an ordinary differential equation to the initial data.

This paper deals with the solution of ordinary differential equations and system of ordinary differential equations that arise in mathematical physical and engineering sciences. The applications of ELzaki transforms to the initial – boundary value problems are also discussed in this paper.

A new transform called ELzaki transform [1] defined for functions of exponential order is considered. We consider functions in the set *A* defined by:

$$A = \left\{ f\left(t\right) : \exists \mathbf{M}, k_1, k_2 > 0, \left| f\left(t\right) \right| < M e^{\frac{|t|}{k_i}}, \text{ if } t \in \left(-1\right)^j \times \left[0, \infty\right] \right\}$$
(1)

For a given function in the set A, the constant M must be finite number and k_1, k_2 can be finite or infinite.

ELzaki transform denoted by the operator E(.), is defined by the integral equation

$$\mathbb{E}\left[f\left(t\right)\right] = T\left(u\right) = u \int_{0}^{\infty} f\left(t\right) e^{\frac{-t}{u}} dt , \quad k_{1} \le u \le k_{2}, \quad t \ge 0$$

$$\tag{2}$$

The variable u in this transform is used to factor, the variable t in the argument of the function f. this transform has deeper connection with the Laplace transform .We also present many differences in the properties of this new transform and Sumudu transform, except a few properties. The purpose of this study is to apply this interesting new transform and its efficiency into mechanics, electrical circuits and beam problems.

Theorem:

Let T(u) be ELzaki transform of f(t), E(f(t)) = T(u), then:

(i)
$$E[f'(t)] = \frac{T(u)}{u} - u f(0)$$
 (ii) $E[f''(t)] = \frac{T(u)}{u^2} - f(0) - u f'(0)$
(iii) $E[f^{(n)}(t)] = \frac{T(u)}{u^n} - \sum_{k=0}^{n-1} u^{2-n+k} f^{(k)}(0)$

Proof:

(*i*) By the definition we have: $E[f'(t)] = u \int_{0}^{\infty} f'(t) e^{\frac{-t}{u}} dt$ Integrating by parts, we get:

$$\mathbf{E}\left[f'(t)\right] = \frac{T(u)}{u} - uf(0)$$

(*ii*) Let
$$g(t) = f'(t)$$
 then: $\operatorname{E}[g'(t)] = \frac{1}{u} \operatorname{E}[g(t)] - ug(0)$ using (i) we find that:
 $\operatorname{E}[f''(t)] = \frac{T(u)}{u^2} - f(0) - uf'(0)$

(iii) Can be proved by mathematical induction

Applications of ELzaki Transform Application to Mechanics

A particle P of mass 2 grams moves on the X axis and is attracted towards origin O with a force numerically equal to 8X. If it is initially at rest at X = 10 find the position at any subsequent time, assuming,

(a) No other forces act.

(b) A damping force numerically equal to 8 times the instantaneous velocity acts.

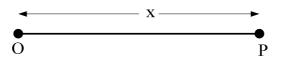


Fig. A

(a) Choose the positive direction to the right [see Fig -A]. when X > 0, the net force is to the left and must be given by -8X when X < 0 the net force is to right and must be given by -8X. Hence in either case the net force is -8X. Then by Newton's law. (Mass). (Acceleration)=Net force

$$2 - \frac{d^2 X}{dt^2} = -8X \quad \Rightarrow \quad \frac{d^2 X}{dt^2} + 4X = 0 \tag{3}$$

The initial conditions are: X(0) = 10, X'(0) = 0

(4)

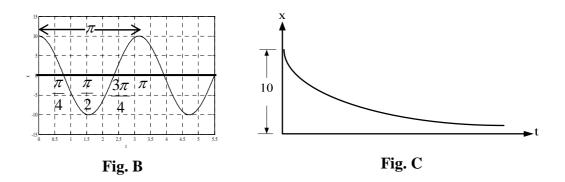
Taking ELzaki transform of (3) and using conditions (4), we have,

if
$$\overline{X} = E(X) \frac{X(u)}{u^2} - 10 + 4\overline{X}(u) = 0 \implies \overline{X}(u) = \frac{10u^2}{1 + 4u^2}$$

Then:

$$X(t) = E^{-1} \left[\frac{10u^2}{1+4u^2} \right] = 10 \cos 2t$$

The graph of motion is shown in Fig-*B* below. The amplitude [maximum displacement from 0] is 10. the period [time for a complete cycle] is π . The frequency [number of cycles per second] is $\frac{1}{\pi}$.



(b) When X > 0 and $\frac{dX}{dt} > 0$, is on the right of *O* and moving to the right. Then the damping force is to the left (*i*,*e*.is negative) and must be given by $-8\frac{dX}{dt}$. Similarly when X < 0 and $\frac{dX}{dt} < 0$, *P* is on the left and moving to the left so the damping farce is to the right (*i*,*e*. is positive) and must also be given by $-8\frac{dX}{dt}$, the damping face is also $-8\frac{dX}{dt}$ for the case X > 0, $\frac{dX}{dt} < 0$ and X < 0, $\frac{dX}{dt} > 0$. Then:

(Mass) (Acceleration) =Net force or $d^2 \mathbf{V}$ $d\mathbf{V}$ $d^2 \mathbf{V}$ $d\mathbf{V}$

$$2\frac{d^{2}X}{dt^{2}} = -8X - 8\frac{dX}{dt} \quad i.e \quad \frac{d^{2}X}{dt^{2}} + 4\frac{dX}{dt} + 4X = 0$$
(5)

With the initial conditions. $X(0) = 10, \quad X'(0) = 0$

(6)

Taking ELaki transform of (5) and using conditions (6), we have $\frac{\overline{X}(u)}{u^2} - 10 + 4\frac{\overline{X}(u)}{u} - 40u + 4\overline{X}(u) = 0$

Or

$$\overline{X}(u) = \frac{40u^3 + 10u^2}{(1+2u)^2} = \frac{10u^2}{1+2u} + \frac{20u^3}{(1+2u)^2}$$

Then $X(t) = E^{-1} \left[\overline{X}(u) \right] = 10e^{-2t} + 20te^{-2t}$. The graph of X VS t is shown in Fig - C above. Note that the motion is non – oscillatory. The particle approaches O but never reaches it.

2-Applications to Electrical Circuits

(a) An inductor of 2 henrys, a resistor of 16 ohms and a capacitor of 02 Farads are connected in series with an e.m.f of E volts at t = 0. The charge on the capacitor and current in the circuit are zero. Find the charge and Current at any time t > 0 if E = 300 (volts).

Solution

Let Q and I be the instantaneous charge and current respectively at time t.By Kirchboff's laws, we have:

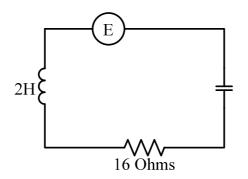


Fig. D

$$2\frac{dI}{dt} + 16I + \frac{Q}{.02} = E$$
(7)

Or Since
$$I = \frac{dQ}{dt}$$

 $2\frac{d^2Q}{dt^2} + 16\frac{dQ}{dt} + 50Q = E$
(8)

With the initial conditions Q(0) = 0, I(0) = Q'(0) = 0

If E = 300, then (8) becomes $\frac{d^2Q}{dt^2} + 8\frac{dQ}{dt} + 25Q = 150$

Then taking ELzaki transform, we find $\frac{\overline{Q}(u)}{u^2} - Q(0) - uQ'(0) + 8 \left[\frac{\overline{Q}(u)}{u} - uQ(0) \right] + 25\overline{Q}(u) = 150 u^2$

$$\overline{Q}(u) = \frac{150u^4}{1+8u+25u^2} = \frac{150u^4}{(1+4u)^2+9u^2} = 6u^2 - \frac{(6u^4+24u^3)}{(1+4u)^2+9u^2} - \frac{24u^3}{(1+4u)^2+9u^2}$$

Then:

Or

$$Q(t) = \mathrm{E}^{-1} \left[\overline{Q}(u) \right] = 6 - 6 e^{-4t} \cos 3t - 8 e^{-4t} \sin 3t \quad and \quad I = \frac{dQ}{dt} = 50 \ e^{-4t} \sin 3t$$

(b) Given the electric network of Fig E, determine the currents in the various branches if the initial currents are zero.

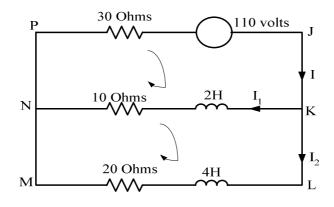


Fig. E

Solution

Let *I* be the current in NPJK. This current divides at the junction point K into I_1 and I_2 so that $I = I_1 + I_2$ this is equivalent to kerchieff's first law.

Applying kirchhoff's second Law to loops KLMNK and JKNPJ we then have respectively

$$\begin{cases} -10 \text{ I}_{1} - 2\frac{d\text{I}_{1}}{dt} + 4\frac{d\text{I}_{2}}{dt} + 20 \text{ I}_{2} = 0\\ 30 \text{ I} - 110 + 2\frac{d\text{I}_{1}}{dt} + 10 \text{ I}_{1} = 0 \end{cases} \text{ Or } \begin{cases} -5 \text{ I}_{1} - \frac{d\text{ I}_{1}}{dt} + 2\frac{d\text{ I}_{2}}{dt} + 10 \text{ I}_{2} = 0\\ \frac{d\text{ I}_{1}}{dt} + 20 \text{ I}_{1} + 15 \text{ I}_{2} = 55 \end{cases}$$

Subject to the conditions: $I_1(0) = I_2(0) = 0$.

Taking ELzaki transform of the system and using the initial conditions, we find

30

Applications of New Transform "Elzaki Transform"

$$\begin{cases} -5 \overline{I}_{1} - \left(\frac{\overline{I}_{1}}{u} - u I_{1}(0)\right) + 2\left(\frac{\overline{I}_{2}}{u} - u I_{2}(0)\right) + 10 \overline{I}_{2} = 0\\ \frac{\overline{I}_{1}}{u} - u I_{1}(0) + 20 \overline{I}_{1} + 15 \overline{I}_{2} = 55u^{2} \end{cases}$$

From the first equation $\overline{I_1} = 2 \overline{I_2}$, so that the second equation yields,

$$\overline{I}_{2}[2+55u] = 55u^{3} \implies \overline{I}_{2} = \frac{55u^{3}}{2+55u} = u^{2} - \frac{u^{2}}{\left(1+\frac{55}{2}u\right)}$$

Then

$$I_{2}(t) = E^{-1} \left[\overline{I}_{2}(u) \right] = 1 - e^{\frac{-55}{2}t} \implies I_{1} = 2I_{2} = 2 - 2 e^{\frac{-55}{2}t}$$

and $I = I_{1} + I_{2} = 3 - 3 e^{\frac{-55}{2}t}$

Application to Beams:

Abeam which is hinged at its ends, x = 0, and x = L[Fig.F] carries a uniform loud w_a per unit length. Find the deflection at any point.

Solution

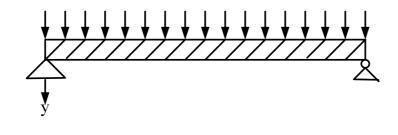


Fig. F

The differential equation and boundary conditions are,

$$\frac{d^4 y}{dx^4} = \frac{w_o}{\text{EI}}, \qquad 0 < x < L \tag{9}$$

$$y(0) = 0$$
, $y''(0) = 0$, $y(L) = 0$, $y''(L) = 0$ (10)

Where E is young's modulus, I is the moment of inertia of the cross section about an axis normal to the plane of bending and EI is called the flexural rigidity of the beam. Some physical quantities associated with the problem are y'(x), M(x) = EI y''(x) and S(x) = M'(x) = EI y'''(x) which respectively represent the slope, bending moment, and shear at a point.

Taking ELzaki transforms of both sides of (9), we have, if T(u) = E[y(x)],

$$\frac{T(u)}{u^4} - \frac{1}{u^2} y(0) - \frac{1}{u} y'(0) - y''(0) - uy'''(0) = \frac{w_o}{\mathrm{EI}} u^2$$
(11)

Using the first two conditions in (10) and the unknown conditions $y'(0) = c_1$, $y'''(0) = c_2$ we find:

$$T(u) = c_1 u^3 + c_2 u^5 + \frac{w_0 u^6}{\text{EI}}$$

Inverting to find:

$$y(x) = c_1 x + \frac{c_2 x^3}{6} + \frac{w_0}{EI} \frac{x^4}{24}$$

From the last two conditions in (10), we find:

$$c_1 = \frac{w_o L^3}{24 \text{EI}}$$
, $c_2 = -\frac{w_o L}{2 \text{EI}}$

Thus the required deflection is,

$$y(x) = \frac{W_o}{24\text{EI}} x(L-x)(L^2 - Lx - x^2)$$

It is now possible to calculate the bending moment and shear at any point of the beam, and in particular, at the ends.

Conclusion

Application of ELzaki transform to mechanics, electrical circuits and beam problems has been demonstrated.

Acknowledgment

First and second authors thank Sudan University of science and technology for their support, and Dr. Abdelaziz Yousif Mohamed Abbas for his help.

References

- [1] Tarig M. Elzaki, The New Integral Transform "Elzaki Transform" Global Journal of Pure and Applied Mathematics, ISSN 0973-1768, Number 1(2011), pp. 57-64.
- [2] Tarig M. Elzaki & Salih M. Elzaki, Application of New Transform "Elzaki Transform" to Partial Differential Equations, Global Journal of Pure and Applied Mathematics, ISSN 0973-1768,Number 1(2011), pp. 65-70.
- [3] Tarig M. Elzaki & Salih M. Elzaki, On the Connections Between Laplace and Elzaki transforms, Advances in Theoretical and Applied Mathematics, ISSN 0973-4554 Volume 6, Number 1(2011),pp. 1-11.
- [4] Tarig M. Elzaki & Salih M. Elzaki, On the Elzaki Transform and Ordinary Differential Equation With Variable Coefficients, Advances in Theoretical and Applied Mathematics. ISSN 0973-4554 Volume 6, Number 1(2011),pp. 13-18.
- [5] Tarig M. Elzaki, Adem Kilicman, Hassan Eltayeb. On Existence and Uniqueness of Generalized Solutions for a Mixed-Type Differential Equation, Journal of Mathematics Research, Vol. 2, No. 4 (2010) pp. 88-92.
- [6] Tarig M. Elzaki, Existence and Uniqueness of Solutions for Composite Type Equation, Journal of Science and Technology, (2009). pp. 214-219.
- [7] Lokenath Debnath and D. Bhatta. Integral transform and their Application second Edition, Chapman & Hall /CRC (2006).
- [8] A.Kilicman and H.E.Gadain. An application of double Laplace transform and Sumudu transform, Lobachevskii J. Math.30 (3) (2009), pp.214-223.
- [9] J. Zhang, A Sumudu based algorithm m for solving differential equations, Comp. Sci. J. Moldova 15(3) (2007), pp – 303-313.
- [10] Hassan Eltayeb and Adem kilicman, A Note on the Sumudu Transforms and differential Equations, Applied Mathematical Sciences, VOL, 4,2010, no.22,1089-1098
- [11] Kilicman A. & H. ELtayeb. A note on Integral transform and Partial Differential Equation, Applied Mathematical Sciences, 4(3) (2010), PP.109-118.
- [12] Hassan ELtayeh and Adem kilicman, on Some Applications of a new Integral Transform, Int. Journal of Math. Analysis, Vol, 4, 2010, no.3, 123-132.

Appendix ELzaki Transform of some Functions

f(t)	$\mathrm{E}\left[f\left(t\right)\right] = T\left(u\right)$
1	u^2
t	<i>u</i> ³
t^n	$n!u^{n+2}$
$\frac{t^{a-1}}{\Gamma(a), a > 0}$	u^{a+1}
e ^{at}	$\frac{u^2}{1-au}$
te ^{at}	$\frac{1-au}{u^3}$
	$\frac{u}{\left(1-au\right)^2}$
$\frac{t^{n-1}e^{at}}{n=1,2}$	u^{n+1}
$\frac{t^{n-1}e^{2n}}{(n-1)!}$, $n = 1, 2,$	$\overline{\left(1-au\right)^n}$
sin <i>at</i>	au^3
	$\overline{1+a^2u^2}$
cos at	<i>u</i> ²
	$\overline{1+a^2u^2}$
sinh <i>at</i>	au^3
	$\overline{1-a^2u^2}$
$\cosh h at$	au^2
	$\overline{1-a^2u^2}$
$e^{at} \sin bt$	bu^3
	$\overline{\left(1-au\right)^2+b^2u^2}$
$e^{at}\cos bt$	$(1-au)u^2$
	$\frac{1}{\left(1-au\right)^2+b^2u^2}$
t sin at	$2au^4$
	$\overline{1+a^2u^2}$
$J_0(at)$	<u>u²</u>
	$\sqrt{1+au^2}$
H(t-a)	$u^2 e^{-\frac{a}{u}}$
$\delta(t-a)$	$u e^{-\frac{a}{u}}$